



CPWPA Online Platform

CPWP Associate Certification Application User Guide for University Student Applicant

Table of Contents



1-9	New Application Process
10-23	New Applicant [Apply for CPWP Associate] procedures
24-30	New Applicant settles Payment
31-35	Applicant receives CPWPA Certification result and download online CPWPA e-certificate



Registration

• "Register" as new applicant via CPWP Associate Online Platform (www.pwma-cpwponline.com)



1



Registration (Cont'd)

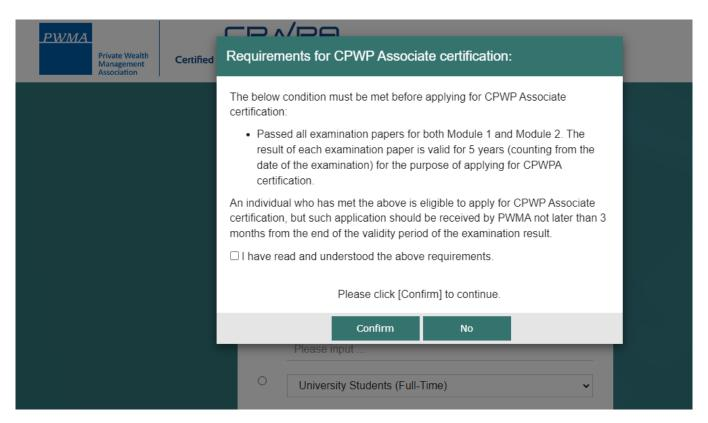
• "Register" as new applicant at the CPWP Associate User Login page by clicking [Register]





Requirements for CPWPA certification

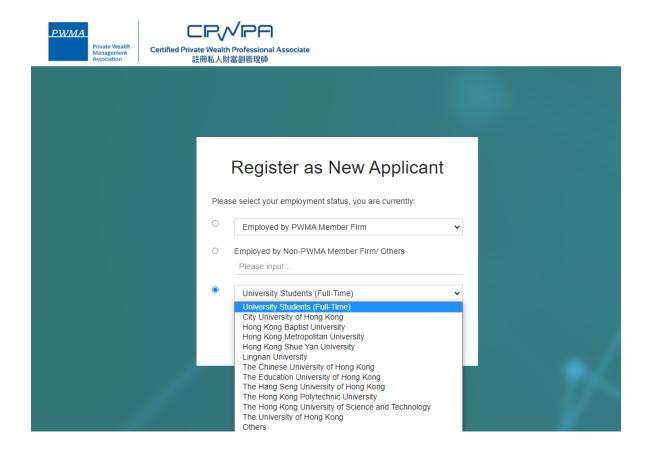
Read the "Requirements for CPWP Associate" carefully before applying for CPWP Associate





Registration (Cont'd)

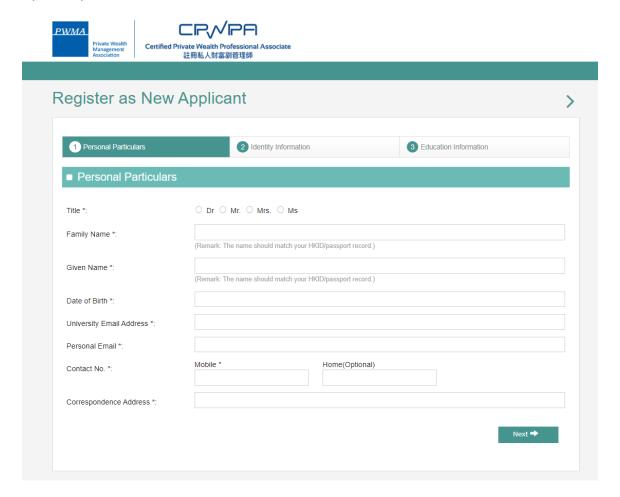
• Choose the third option and selects a University from the pulldown list, or input your University's name in 'Others'





Registration (Cont'd)

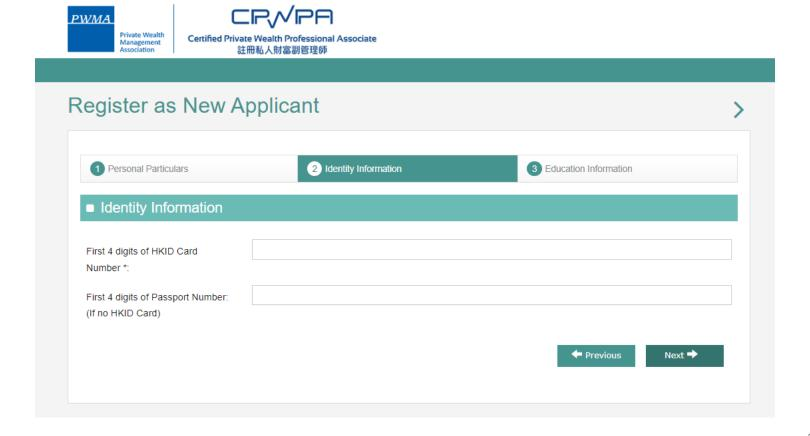
• Fill out the required personal information under [Personal Particulars]





Registration (Cont'd)


Fill in [Identity Information]





Registration (Cont'd)


 Input your Faculty and Year of Study under [Education Information] and check all boxes to confirm the declaration statements before clicking "Submit"





Registration (Cont'd)

Applicant receives "Your account has been created successfully" prompt





9. New Application Registration

Registration (Cont'd)

 Applicant receives an email of "Welcome to Certified Private Wealth Professional (CPWP) Associate Account Registration

Dear Applicant,

Thank you for registering to the CPWP Associate Online Application Platform.

Your account has been created successfully.

You can now login to your account to access the online application form via https://www.pwma-cpwponline.com with the following username and password:

Username: Applicant@XXXXXX.COM

Password: 1wF#X1i\$

Yours sincerely,

Private Wealth Management Association Limited

Please do not reply to this e-mail. For questions, please email to ECFonline@pwma.org.hk



Apply for CPWP Associate procedures

Access to [CPWP Associate User Login] page by clicking https://www.pwma-cpwponline.com and click CPWP Associate Online Platform





Apply for CPWP Associate procedures

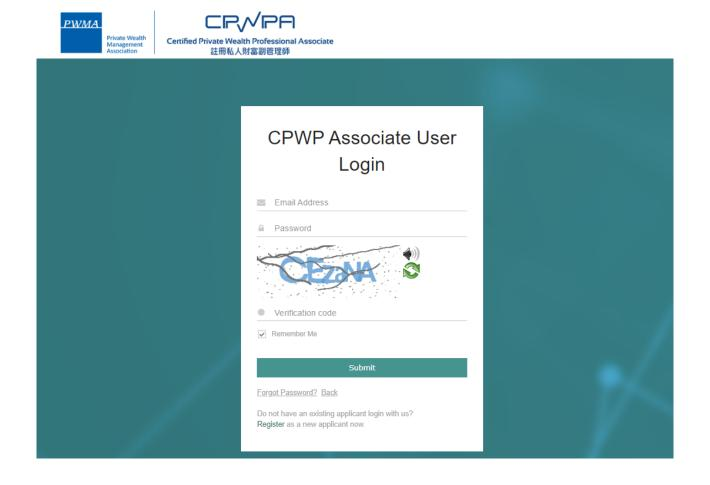
Select [CPWP Associate User Login]





Apply for CPWP Associate procedures

Login to CPWP Associate Online Platform





Apply for CPWP Associate procedures

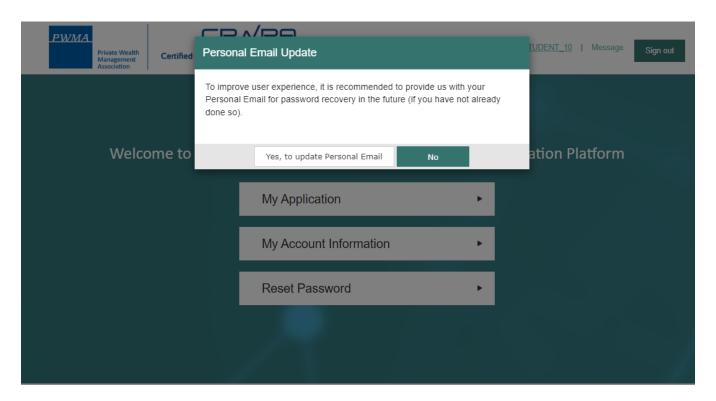
Please change the random initial password upon first time login





Apply for CPWP Associate procedures

- If Applicant has already input personal email address, click [No] to close [Personal Email Update] prompt
- If Applicant has <u>NOT</u> input personal email address, update personal email address by clicking [Yes, to update Personal Email]





Apply for CPWP Associate procedures

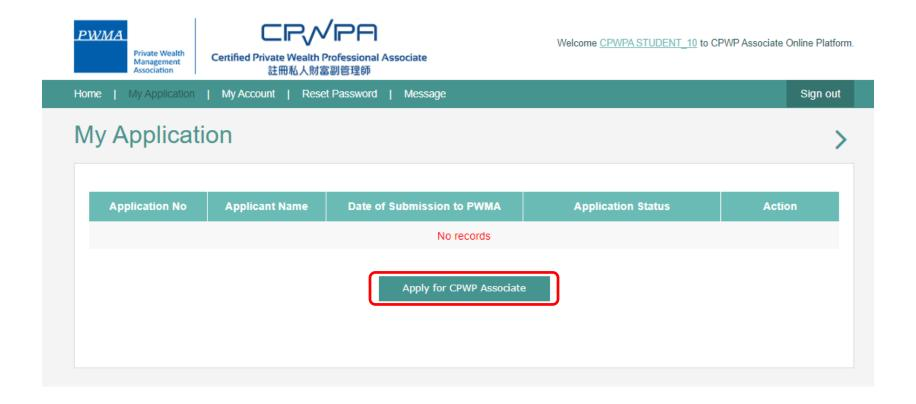
Click [My Application] to [Apply for CPWP Associate]





Apply for CPWP Associate procedures

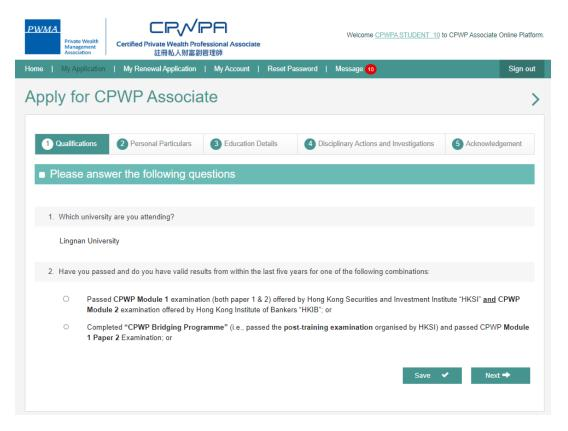
Click [Apply for CPWP Associate] button





Apply for CPWP Associate procedures

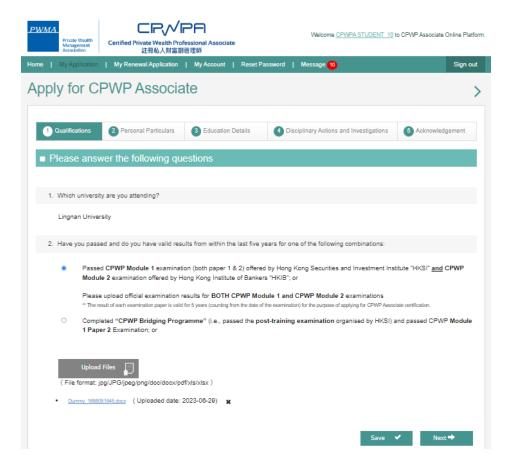
- Fill-in all required information from section 1 to 5 before clicking [submit]
- Applicant must upload CPWP Module 1 and Module 2 official examination results in Question 2





Apply for CPWP Associate procedures

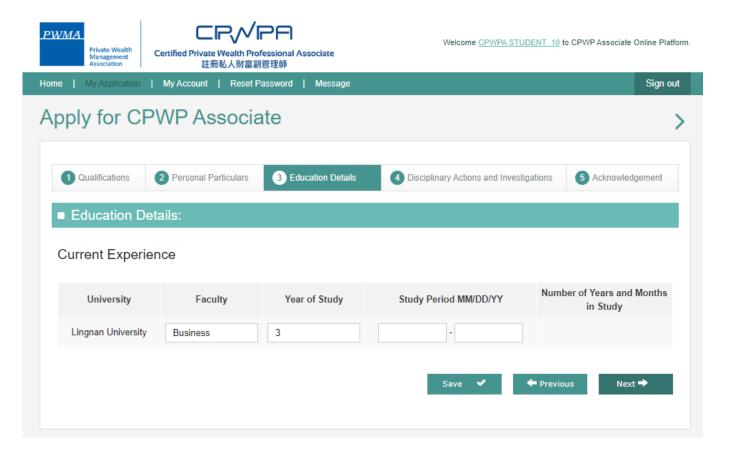
• Or click [Save] button to complete the application later





Apply for CPWP Associate procedures

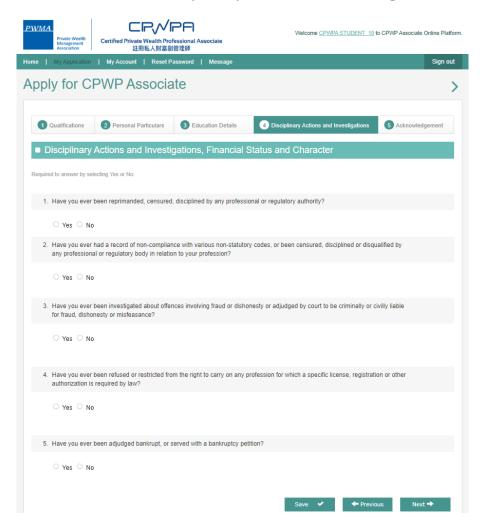
• Fill-in the start date under [Study Period] and leave the end date blank





Apply for CPWP Associate procedures

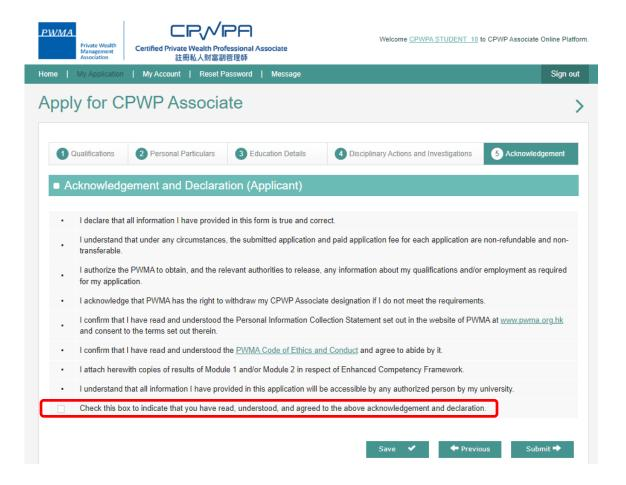
Select the appropriate answers under [Disciplinary Actions and Investigations]





Apply for CPWP Associate procedures

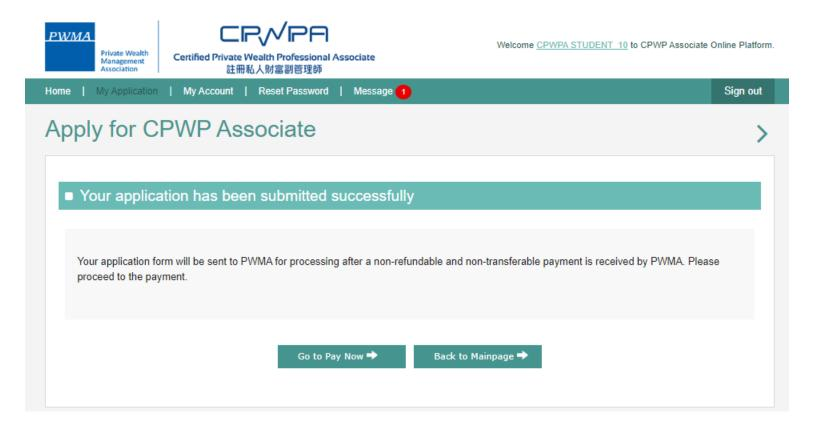
Read the declaration carefully and check the Acknowledgement and Declaration box before clicking [submit]





Apply for CPWP Associate procedures

 Receive 'Your application has been submitted successfully' prompt, applicant clicks [Go to Pay Now] to settle the payment now





23. New Applicant tracks Application Status

Apply for CPWP Associate procedures

• View [Application Status] under [My Application]





24. New Applicant – Applicant settles the application fee

Settle Payment by Credit Card or Bank Transfer or Cheque

• Upon clicking [Submit], applicant receives an email notification to settle payment

Dear Applicant,

Please proceed to make payment for your CPWP Associate application.

CPWP Associate Application No: A20230000XXN

Please click the below link to pay now: https://www.pwma-cpwponline.com/CPWPAssociate

The invoice could be download here: https://www.pwma-cpwponline.com/CPWPAssociate

Yours sincerely,

Private Wealth Management Association Limited



If Payment is settled by Applicant's Credit Card

• Click [Go to Pay] in [Action] under [My Application] to settle payment





If Payment is settled by Applicant's Credit Card

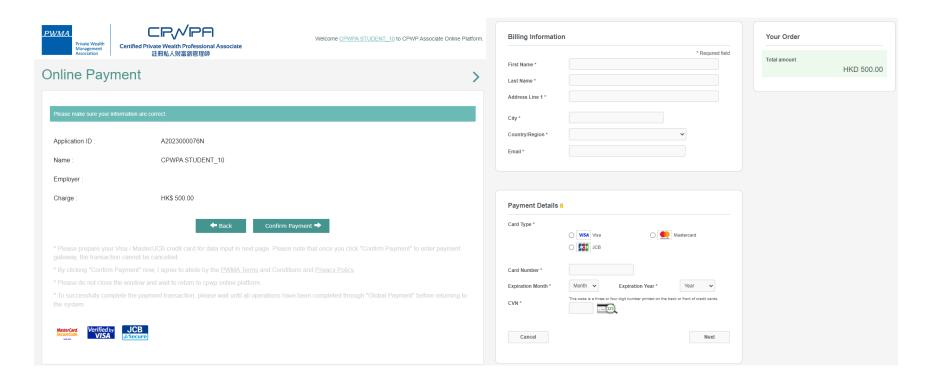
• Select [Online Payment] if applicant chooses to pay by Credit Card





If Payment is settled by Applicant's Credit Card

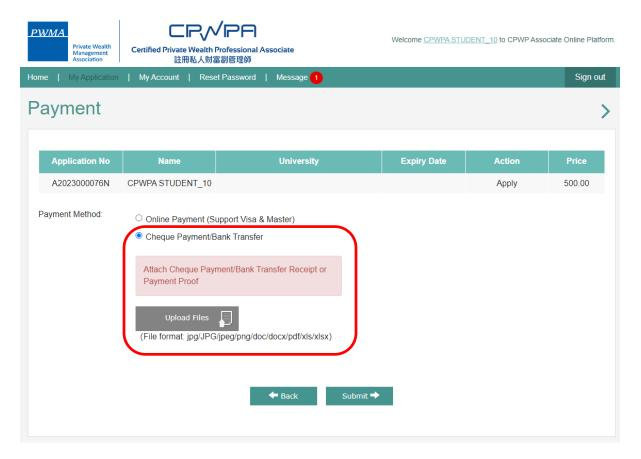
• Fill out Credit Card information before submitting the application to PWMA





If Payment is settled by Cheque or Bank Transfer

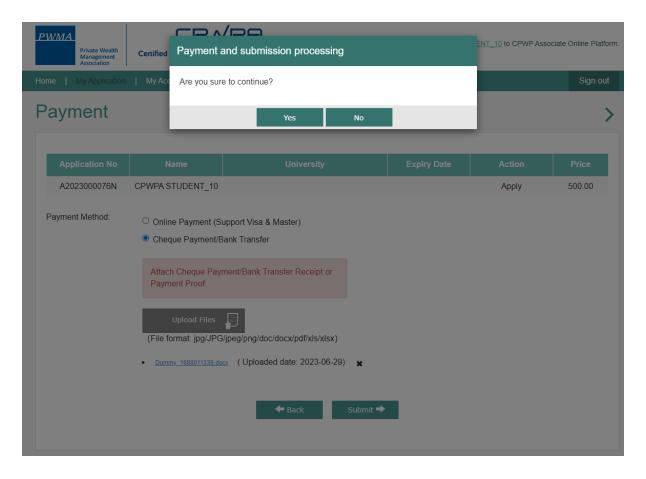
• Select Cheque Payment/Bank Transfer and click [Upload Files] to upload Cheque copy or Bank receipt before clicking [Submit]





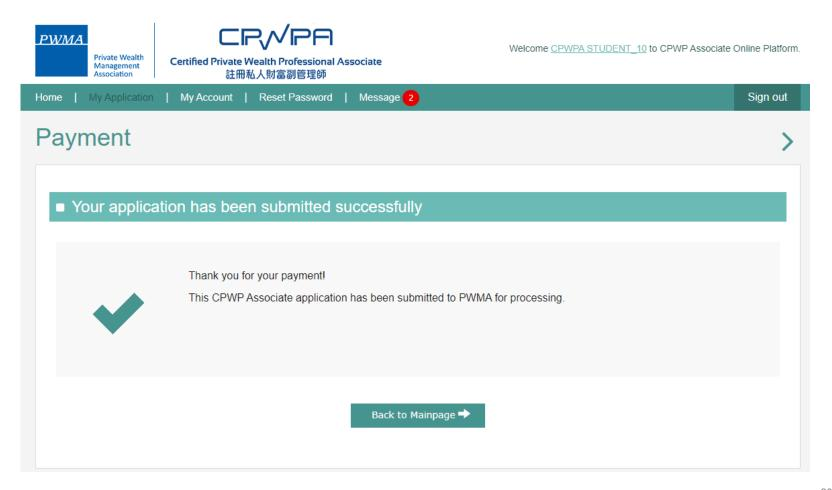
If Payment is settled by Cheque Payment or Bank Transfer

• Click [Yes] to submit CPWPA online application





Applicant receives a "Your application has been submitted successfully' prompt





After approval granted by Accreditation and Exemption Committee

 Applicant receives email "Granting of Certified Private Wealth Professional ("CPWP") Associate Certification (CPWP Associate Certification No.: A20230000XX)"

Dear Applicant,

Granting of Certified Private Wealth Professional Associate ("CPWPA") Certification

With respect to your application for CPWP Associate certification for the purpose of the Enhanced Competency Framework, we take pleasure to confirm that you have fulfilled the prerequisite requirements for certification. A CPWPA certification https://www.pwma-cpwponline.com/test/associate/certification_detail/259 is hereby granted to you with expiry date till 31 December 2024.

Please note that the said certification has to be renewed annually by taking not less than 10 hours of private wealth management ("PWM")-related On-going Professional Training ("OPT") in each calendar year, of which 5 hours may be the Continuous Professional Training required by the Securities and Futures Commission. Of the 10 OPT hours, at least 2 hours should be on PWM-related ethics and compliance.

For CPWPA certification renewal, you should submit to us the Online Application Form for CPWPA Certification Renewal (Ongoing Professional Training) within 1 month following the expiry of your certification.

We would like to remind you that you are to abide by the attached Private Wealth Management Association ("PWMA") Code of Ethics and Conduct and certain conditions listed under Section 15 of the PWMA By-laws, failing which your certification status may be revoked.

Please note quote the CPWPA number for any future correspondence with us.

Yours sincerely,



After approval granted by Accreditation and Exemption Committee

- View Certificate's expiry date in [My Certification/ Apply for Renewal]
- Go to [My Application] to view Application Status





After approval granted by Accreditation and Exemption Committee

View [Approved] status under [My Application] [Application Status]





After approval granted by Accreditation and Exemption Committee

• Go to [My Certification] and click [view] to print electronic CPWPA certificate





Online CPWP Associate electronic certificate is available



CPWP Associate Certificate

THIS IS TO CERTIFY THAT CPWPA STUDENT_10 WAS CERTIFIED AS A

Certified Private Wealth Professional Associate



BY PRIVATE WEALTH MANAGEMENT ASSOCIATION

This certification will expire on 31 December 2024.

Date of issue: 2023-06-29 CPWP Associate NO. A2023000080

Print Download Back